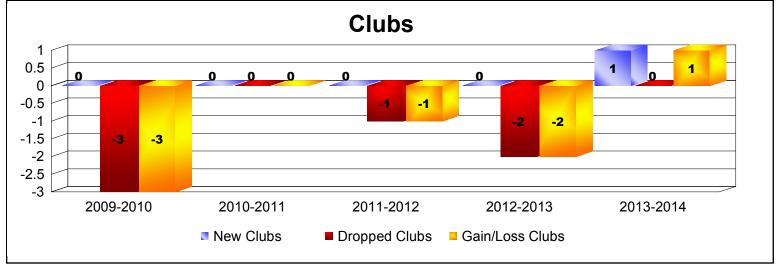
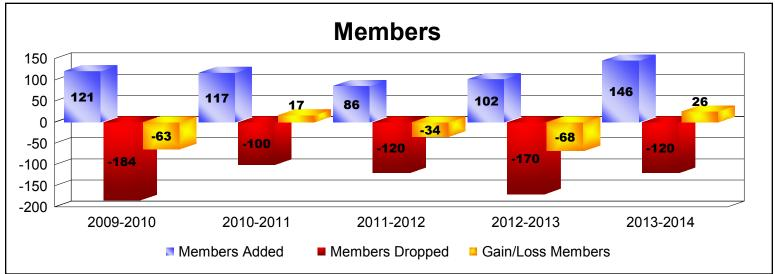
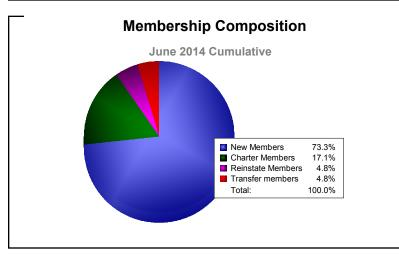
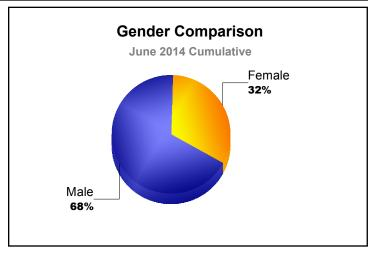
District 45 As of June 2014 Cumulative

Year	New Clubs	Dropped Clubs	Gain/ Loss Clubs	New Members	Charter Members	Reinstate Members	Transfer Members	Total Member Added	Total Members Dropped	Gain/ Loss Members
2009-2010	0	-3	-3	105	0	7	9	121	-184	-63
2010-2011	0	0	0	111	0	5	1	117	-100	17
2011-2012	0	-1	-1	70	0	12	4	86	-120	-34
2012-2013	0	-2	-2	90	1	4	7	102	-170	-68
2013-2014	1	0	1	107	25	7	7	146	-120	26
Average	0	-1	-1	97	5	7	6	114	-139	-24









MBR0065 Page 1 of 1 9/2/2014 12:29:00PM